

EC

EC: ELECTRONICS AND COMMUNICATION ENGINEERING

Duration: Three Hours

Maximum Marks: 100

Read the following instructions carefully.

- This question paper contains 24 printed pages including pages for rough work. Please check all pages and report discrepancy, if any.
- 2. Write your registration number, your name and name of the examination centre at the specified locations on the right half of the Optical Response Sheet (ORS).
- Using HB pencil, darken the appropriate bubble under each digit of your registration number and the letters corresponding to your paper code.
- 4. All questions in this paper are of objective type.
- 5. Questions must be answered on Optical Response Sheet (ORS) by darkening the appropriate bubble (marked A, B, C, D) using HB pencil against the question number on the left hand side of the ORS. Each question has only one correct answer. In case you wish to change an answer, erase the old answer completely. More than one answer bubbled against a question will be treated as an incorrect response.
- 6. There are a total of 60 questions carrying 100 marks. Questions 1 through 20 are 1-mark questions, questions 21 through 60 are 2-mark questions.
- 7. Questions 51 through 56 (3 pairs) are common data questions and question pairs (57, 58) and (59, 60) are linked answer questions. The answer to the second question of the above 2 pairs depends on the answer to the first question of the pair. If the first question in the linked pair is wrongly answered or is un-attempted, then the answer to the second question in the pair will not be evaluated.
- 8. Un-attempted questions will carry zero marks.
- 9. Wrong answers will carry NEGATIVE marks. For Q.1 to Q.20, ½ mark will be deducted for each wrong answer. For Q. 21 to Q. 56, ½ mark will be deducted for each wrong answer. The question pairs (Q.57, Q.58), and (Q.59, Q.60) are questions with linked answers. There will be negative marks only for wrong answer to the first question of the linked answer question pair i.e. for Q.57 and Q.59, ¾ mark will be deducted for each wrong answer. There is no negative marking for Q.58 and Q.60.
- 10. Calculator (without data connectivity) is allowed in the examination hall.
- 11. Charts, graph sheets or tables are NOT allowed in the examination hall.
- 12. Rough work can be done on the question paper itself. Additionally, blank pages are given at the end of the question paper for rough work.

EC



Q. 1 – Q. 20 carry one mark each.

- Q.1 The order of the differential equation $\frac{d^2y}{dt^2} + \left(\frac{dy}{dt}\right)^3 + y^4 = e^{-t}$ is
 - (A) 1
- (B) 2
- (C) 3
- (D) 4

Q.2 The Fourier series of a real periodic function has only

- P. cosine terms if it is even
- O. sine terms if it is even
- R. cosine terms if it is odd
- S. sine terms if it is odd

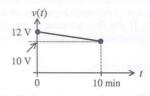
Which of the above statements are correct?

- (A) P and S
- (B) P and R
- (C) Q and S
- (D) Q and R

Q.3 A function is given by $f(t) = \sin^2 t + \cos 2t$. Which of the following is true?

- (A) f has frequency components at 0 and $1/2\pi$ Hz
- (B) f has frequency components at 0 and $1/\pi$ Hz
- (C) f has frequency components at $1/2\pi$ and $1/\pi$ Hz
- (D) f has frequency components at 0, $1/2\pi$ and $1/\pi$ Hz

Q.4 A fully charged mobile phone with a 12 V battery is good for a 10 minute talk-time. Assume that, during the talk-time, the battery delivers a constant current of 2 A and its voltage drops linearly from 12 V to 10 V as shown in the figure. How much energy does the battery deliver during this talk-time?



- (A) 220 J
- (B) 12 kJ
- (C) 13.2 kJ
- (D) 14.4 kJ

Q.5 In an n-type silicon crystal at room temperature, which of the following can have a concentration of $4 \times 10^{19} \, \text{cm}^{-3}$?

- (A) Silicon atoms
- (B) Holes
- (C) Dopant atoms
- (D) Valence electrons

Q.6 The full forms of the abbreviations TTL and CMOS in reference to logic families are

- (A) Triple Transistor Logic and Chip Metal Oxide Semiconductor
- (B) Tristate Transistor Logic and Chip Metal Oxide Semiconductor
- (C) Transistor Transistor Logic and Complementary Metal Oxide Semiconductor
- (D) Tristate Transistor Logic and Complementary Metal Oxide Silicon

EC



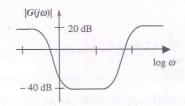


[©] All rights reserved by Gateforum Educational Services Pvt. Ltd. No part of this booklet may be reproduced or utilized in any form without the written permission. Discuss this question paper at www.gatementor.com.

The ROC of Z-transform of the discrete time sequence $x(n) = \left(\frac{1}{3}\right) u(n)$ Q.7

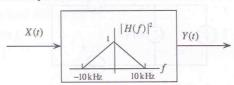
- (A) $\frac{1}{3} < |z| < \frac{1}{2}$ (B) $|z| > \frac{1}{2}$

The magnitude plot of a rational transfer function G(s) with real coefficients is shown below. 0.8 Which of the following compensators has such a magnitude plot?



- (A) Lead compensator
- (C) PID compensator
- (B) Lag compensator
- (D) Lead-lag compensator

A white noise process X(t) with two-sided power spectral density 1×10^{-10} W/Hz is input to a filter Q.9 whose magnitude squared response is shown below.




The power of the output process Y(t) is given by

- (A) 5×10^{-7} W
- (B) 1×10^{-6} W (C) 2×10^{-6} W

Which of the following statements is true regarding the fundamental mode of the metallic waveguides shown?



P: Coaxial



Q: Cylindrical



R: Rectangular

- (A) Only P has no cutoff-frequency
- (C) Only R has no cutoff-frequency
- (B) Only Q has no cutoff-frequency
- (D) All three have cut-off frequencies

Q.11 A fair coin is tossed 10 times. What is the probability that ONLY the first two tosses will yield heads?

EC



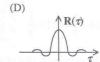
EC

Q.12 If the power spectral density of stationary random process is a sinc-squared function of frequency, the shape of its autocorrelation is

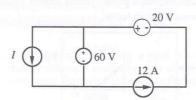








- Q.13 If $f(z) = c_0 + c_1 z^{-1}$, then $\oint_{\substack{\text{unit} \\ \text{circle}}} \frac{1 + f(z)}{z} dz$ is given by
 - (A) $2\pi c_1$
- (B) $2\pi (1+c_0)$
- (C) $2\pi jc_1$
- (D) $2\pi j (1+c_0)$
- Q.14 In the interconnection of ideal sources shown in the figure, it is known that the 60 V source is absorbing power.



Which of the following can be the value of the current source *I*?

- (A) 10 A
- (B) 13 A
- (C) 15 A
- (D) 18 A
- Q.15 The ratio of the mobility to the diffusion coefficient in a semiconductor has the units
 - (A) V⁻¹
- (B) $cm \cdot V^{-1}$
- (C) $V \cdot cm^{-1}$
- (D) V · s
- Q.16 In a microprocessor, the service routine for a certain interrupt starts from a fixed location of memory which cannot be externally set, but the interrupt can be delayed or rejected. Such an interrupt is
 - (A) non-maskable and non-vectored
 - (B) maskable and non-vectored
 - (C) non-maskable and vectored
 - (D) maskable and vectored

EC

4/2/



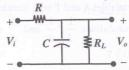


[©] All rights reserved by Gateforum Educational Services Pvt. Ltd. No part of this booklet may be reproduced or utilized in any form without the written permission. Discuss this question paper at www.gatementor.com.



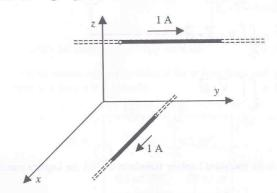
EC

Q.17 If the transfer function of the following network is $\frac{V_o(s)}{V_i(s)} = \frac{1}{2 + s CR}$



the value of the load resistance R_L is

- (A) R/4
- (B) R/2
- (C) R
- (D) 2 R
- Q.18 Consider the system $\frac{dx}{dt} = Ax + Bu$ with $A = \begin{bmatrix} 1 & 0 \\ 0 & 1 \end{bmatrix}$ and $B = \begin{bmatrix} p \\ q \end{bmatrix}$ where p and q are arbitrary real numbers. Which of the following statements about the controllability of the system is true?
 - (A) The system is completely state controllable for any nonzero values of \boldsymbol{p} and \boldsymbol{q}
 - (B) Only p = 0 and q = 0 result in controllability
 - (C) The system is uncontrollable for all values of \boldsymbol{p} and \boldsymbol{q}
 - (D) We cannot conclude about controllability from the given data
- Q.19 For a message signal $m(t) = \cos(2\pi f_m t)$ and carrier of frequency f_c , which of the following represents a single-side-band (SSB) signal?
 - (A) $\cos(2\pi f_m t) \cos(2\pi f_c t)$
- (B) $\cos(2\pi f_c t)$
- (C) $\cos \left[2\pi \left(f_c + f_m\right)t\right]$
- (D) $[1 + \cos(2\pi f_m t)] \cos(2\pi f_c t)$
- Q.20 Two infinitely long wires carrying current are as shown in the figure below. One wire is in the y-z plane and parallel to the y-axis. The other wire is in the x-y plane and parallel to the x-axis. Which components of the resulting magnetic field are non-zero at the origin?



- (A) x, y, z components
- (B) x, y components

(C) y, z components

(D) x, z components

EC

Q. 21 to Q. 60 carry two marks each.

- Q.21 Consider two independent random variables X and Y with identical distributions. The variables X and Y take values 0, 1 and 2 with probabilities $\frac{1}{2}$, $\frac{1}{4}$ and $\frac{1}{4}$ respectively. What is the conditional probability P(X+Y=2|X-Y=0)?
 - (A) 0
- (B) $\frac{1}{16}$ (C) $\frac{1}{6}$ (D) 1
- Q.22 The Taylor series expansion of $\frac{\sin x}{x-\pi}$ at $x=\pi$ is given by
 - (A) $1 + \frac{(x-\pi)^2}{3!} + \dots$ (B) $-1 \frac{(x-\pi)^2}{3!} + \dots$

- (C) $1 \frac{(x-\pi)^2}{3!} + \dots$ (D) $-1 + \frac{(x-\pi)^2}{3!} + \dots$
- Q.23 If a vector field \overrightarrow{V} is related to another vector field \overrightarrow{A} through $\overrightarrow{V} = \nabla \times \overrightarrow{A}$, which of the following is true? *Note:* C and S_C refer to any closed contour and any surface whose boundary is C.

$$(\mathsf{A}) \oint_C \overrightarrow{V} \cdot \overrightarrow{dl} \ = \iint\limits_{S_C} \overrightarrow{A} \cdot \overrightarrow{dS}$$

$$\text{(B)} \oint_C \overrightarrow{A} \cdot \overrightarrow{dl} = \iint\limits_{S_C} \overrightarrow{V} \cdot \overrightarrow{dS}$$

$$(C) \oint_C \nabla \times \overrightarrow{V} \cdot \overrightarrow{dl} = \iint_{S_C} \nabla \times \overrightarrow{A} \cdot \overrightarrow{dS}$$

(D)
$$\oint_C \nabla \times \overrightarrow{A} \cdot \overrightarrow{dl} = \iint_{S_C} \overrightarrow{V} \cdot \overrightarrow{dS}$$

- Q.24 Given that F(s) is the one-sided Laplace transform of f(t), the Laplace transform of $\int f(\tau)d\tau$ is

- (A) sF(s) f(0) (B) $\frac{1}{s}F(s)$ (C) $\int_{0}^{s} F(\tau)d\tau$ (D) $\frac{1}{s}[F(s) f(0)]$

EC



Q.25 Match each differential equation in Group I to its family of solution curves from Group II.

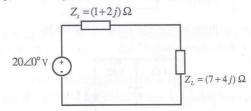
Group I Group II 2. Straight lines

- (A) P-2, Q-3, R-3, S-1 (B) P-1, Q-3, R-2, S-1 (C) P-2, Q-1, R-3, S-3 (D) P-3, Q-2, R-1, S-2
- Q.26 The eigen values of the following matrix are

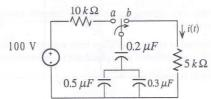
$$\begin{bmatrix} -1 & 3 & 5 \\ -3 & -1 & 6 \\ 0 & 0 & 3 \end{bmatrix}$$

- (A) 3, 3+5j, 6-j(C) 3+j, 3-j, 5+j
- (B) -6+5j, 3+j, 3-j(D) 3, -1+3j, -1-3j

- Q.27 An AC source of RMS voltage 20 V with internal impedance $Z_s = (1+2j) \Omega$ feeds a load of impedance $Z_L = (7 + 4j) \Omega$ in the figure below. The reactive power consumed by the load is



- (A) 8 VAR
- (B) 16 VAR
- (C) 28 VAR
- (D) 32 VAR
- Q.28 The switch in the circuit shown was on position a for a long time, and is moved to position b at time t = 0. The current i(t) for t > 0 is given by

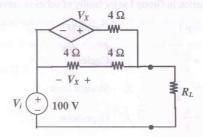


- (A) $0.2e^{-125t}u(t)$
- (B) $20e^{-1250t}u(t)$ mA
- (C) $0.2e^{-1250t}u(t)$
- (D) $20e^{-1000t}u(t)$ mA

EC

EC

In the circuit shown, what value of R_1 maximizes the power delivered to R_1 ?



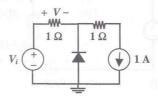
- (A) 2.4 Ω
- (B) $\frac{8}{3}\Omega$
- (C) 4Ω
- (D) 6 Ω

Q.30 The time domain behavior of an RL circuit is represented by

$$L\frac{di}{dt} + Ri = V_o \left(1 + Be^{-Rt/L} \sin t\right) u(t).$$

For an initial current of $i(0) = \frac{V_o}{R}$, the steady state value of the current is given by

Q.31 In the circuit below, the diode is ideal. The voltage V is given by



- (B) $\max(V_i, 1)$ (C) $\min(-V_i, 1)$ (D) $\max(-V_i, 1)$
- Q.32 Consider the following two statements about the internal conditions in an n-channel MOSFET operating in the active region.
 - S1: The inversion charge decreases from source to drain

S2: The channel potential increases from source to drain

Which of the following is correct?

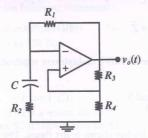
- (A) Only S2 is true
- (B) Both S1 and S2 are false.
- (C) Both S1 and S2 are true, but S2 is not a reason for S1
- (D) Both S1 and S2 are true, and S2 is a reason for S1

EC

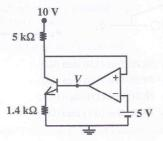


EC

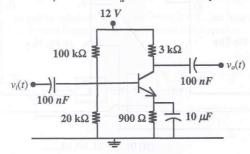
Q.33 In the following a table multivibrator circuit, which properties of $v_a(t)$ depend on R_2 ?



- (A) Only the frequency
- (B) Only the amplitude
- (C) Both the amplitude and the frequency
- (D) Neither the amplitude nor the frequency
- Q.34 In the circuit shown below, the op-amp is ideal, the transistor has $V_{\rm BE} = 0.6~{\rm V}$ and $\beta = 150$. Decide whether the feedback in the circuit is positive or negative and determine the voltage V at the output of the op-amp.



- (A) Positive feedback, V = 10 V
- (B) Positive feedback, V = 0 V
- (C) Negative feedback, V = 5 V
- (D) Negative feedback, V = 2 V
- Q.35 A small signal source $v_i(t) = A\cos 20t + B\sin 10^6 t$ is applied to a transistor amplifier as shown below. The transistor has $\beta = 150$ and $h_{ie} = 3k\Omega$. Which expression best approximates $v_o(t)$?



- (A) $v_o(t) = -1500 \left(A\cos 20t + B\sin 10^6 t \right)$
- (B) $v_o(t) = -150 \left(A \cos 20t + B \sin 10^6 t \right)$
- (C) $v_o(t) = -1500B \sin 10^6 t$
- (D) $v_o(t) = -150B \sin 10^6 t$

EC





[©] All rights reserved by Gateforum Educational Services Pvt. Ltd. No part of this booklet may be reproduced or utilized in any form without the written permission. Discuss this question paper at www.gatementor.com.

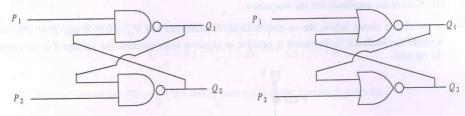


Q.36 If X = 1 in the logic equation $\left[X + Z\left\{\overline{Y} + \left(\overline{Z} + X\overline{Y}\right)\right\}\right]\left\{\overline{X} + \overline{Z}\left(X + Y\right)\right\} = 1$, then

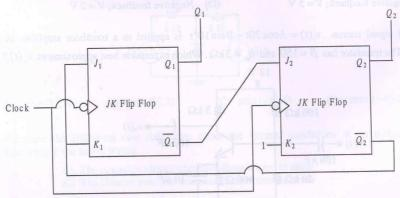
- (A) Y = Z
- (B) $Y = \overline{Z}$ (C) Z = 1 (D) Z = 0

What are the minimum number of 2-to-1 multiplexers required to generate a 2-input AND gate and a Q.37 2-input Ex-OR gate?

- (A) 1 and 2
- (B) 1 and 3
- (C) 1 and 1
- (D) 2 and 2
- Q.38 Refer to the NAND and NOR latches shown in the figure. The inputs (P_1, P_2) for both the latches are first made (0,1) and then, after a few seconds, made (1,1). The corresponding stable outputs (Q_1,Q_2)



- (A) NAND: first (0,1) then (0,1) NOR: first (1,0) then (0,0)
- (B) NAND: first (1,0) then (1,0) NOR: first (1,0) then (1,0)
- (C) NAND: first (1,0) then (1,0) NOR: first (1,0) then (0,0)
- (D) NAND: first (1,0) then (1,1) NOR: first (0,1) then (0,1)
- Q.39 What are the counting states (Q_1, Q_2) for the counter shown in the figure below?



- (A) 11, 10, 00, 11, 10,....
- (C) 00, 11, 01, 10, 00,....
- (B) 01, 10, 11, 00, 01,....
- (D) 01, 10, 00, 01, 10,....

EC



EC

Q.40 A system with transfer function H(z) has impulse response $h(\cdot)$ defined as h(2) = 1, h(3) = -1 and h(k) = 0 otherwise. Consider the following statements.

S1: H(z) is a low-pass filter. S2: H(z) is an FIR filter.

Which of the following is correct?

- (A) Only S2 is true
- (B) Both S1 and S2 are false
- (C) Both S1 and S2 are true, and S2 is a reason for S1
- (D) Both S1 and S2 are true, but S2 is not a reason for S1
- Q.41 Consider a system whose input x and output y are related by the equation

$$y(t) = \int_{-\infty}^{\infty} x(t-\tau)h(2\tau)d\tau,$$

where h(t) is shown in the graph.

Which of the following four properties are

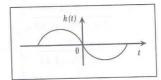
possessed by the system?

BIBO: Bounded input gives a bounded output.

Causal: The system is causal.

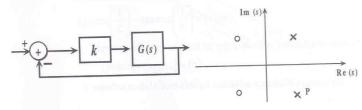
LP: The system is low pass.

LTI: The system is linear and time-invariant.



(A) Causal, LP

- (B) BIBO, LTI
- (C) BIBO, Causal, LTI
- (D) LP, LTI
- Q.42 The 4-point Discrete Fourier Transform (DFT) of a discrete time sequence {1, 0, 2, 3} is
 - (A) [0, -2 + 2j, 2, -2 2j]
- (B) [2, 2 + 2j, 6, 2 2j]
- (C) [6, 1-3j, 2, 1+3j]
- (D) [6, -1 + 3j, 0, -1 3j]
- Q.43 The feedback configuration and the pole-zero locations of $G(s) = \frac{s^2 2s + 2}{s^2 + 2s + 2}$ are shown below. The root locus for **negative** values of k, i.e. for $-\infty < k < 0$, has breakaway/ break-in points and angle of departure at pole **P** (with respect to the positive real axis) equal to



- (A) $\pm\sqrt{2}$ and 0°
- (B) $\pm \sqrt{2}$ and 45°
- (C) $\pm\sqrt{3}$ and 0°
- (D) $\pm\sqrt{3}$ and 45°

EC

EC

- Q.44 An LTI system having transfer function $\frac{s^2+1}{s^2+2s+1}$ and input $x(t) = \sin(t+1)$ is in steady state. The output is sampled at a rate ω_s rad/s to obtain the final output $\{y(k)\}$. Which of the following is true?
 - (A) $y(\cdot)$ is zero for all sampling frequencies ω_s
 - (B) $y(\cdot)$ is nonzero for all sampling frequencies ω_s
 - (C) $y(\cdot)$ is nonzero for $\omega_{s} > 2$, but zero for $\omega_{s} < 2$
 - (D) $y(\cdot)$ is zero for $\omega_s > 2$, but nonzero for $\omega_s < 2$
- Q.45 The unit step response of an under-damped second order system has steady state value of -2. Which one of the following transfer functions has these properties?

(A)
$$\frac{-2.24}{s^2 + 2.59s + 1.12}$$

(B)
$$\frac{-3.82}{s^2 + 1.91s + 1.91}$$

(C)
$$\frac{-2.24}{s^2 - 2.59s + 1.12}$$

(D)
$$\frac{-3.82}{s^2 - 1.91s + 1.91}$$

Q.46 A discrete random variable X takes values from 1 to 5 with probabilities as shown in the table. A student calculates the mean of X as 3.5 and her teacher calculates the variance of X as 1.5. Which of the following statements is true?

k	1	2	3	4	5
D(V-L)	0.1	0.2	0.4	0.2	0.1

- (A) Both the student and the teacher are right
- (B) Both the student and the teacher are wrong
- (C) The student is wrong but the teacher is right
- (D) The student is right but the teacher is wrong
- Q.47 A message signal given by

$$m(t) = \left(\frac{1}{2}\right)\cos\omega_1 t - \left(\frac{1}{2}\right)\sin\omega_2 t$$

is amplitude-modulated with a carrier of frequency ω_c to generate

$$s(t) = [1 + m(t)] \cos \omega_c t$$

What is the power efficiency achieved by this modulation scheme?

(A) 8.33 %

(B) 11.11 %

(C) 20 %

(D) 25 %

EC

EC

Q.48 A communication channel with AWGN operating at a signal to noise ratio $SNR \gg 1$ and bandwidth B has capacity C_1 . If the SNR is doubled keeping B constant, the resulting capacity C_2 is given by

(A)
$$C_2 \approx 2C_1$$

(B)
$$C_2 \approx C_1 + B$$

(C)
$$C_2 \approx C_1 + 2B$$

(D)
$$C_2 \approx C_1 + 0.3B$$

Q.49 A magnetic field in air is measured to be

$$\overrightarrow{B} = B_0 \left(\frac{x}{x^2 + y^2} \hat{y} - \frac{y}{x^2 + y^2} \hat{x} \right)$$

What current distribution leads to this field ? [Hint: The algebra is trivial in cylindrical coordinates.]

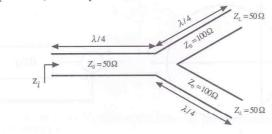
$$(\mathsf{A}) \ \overrightarrow{J} = -\frac{B_0 \hat{z}}{\mu_0} \left(\frac{1}{x^2 + y^2}\right), \ r \neq 0$$

$$\text{(B)} \ \overrightarrow{J} = -\frac{B_0 \hat{z}}{\mu_0} \left(\frac{2}{x^2 + y^2}\right), \ r \neq 0$$

(C)
$$\overrightarrow{J} = 0$$
, $r \neq 0$

$${\rm (D)} \ \overrightarrow{J} \ = \frac{B_0 \, \widehat{z}}{\mu_0} \left(\frac{1}{x^2 + y^2} \right), \ r \neq 0 \label{eq:definition}$$

Q.50 A transmission line terminates in two branches, each of length $\lambda/4$, as shown. The branches are terminated by 50Ω loads. The lines are lossless and have the characteristic impedances shown. Determine the impedance Z_i as seen by the source.



(A) 200Ω

(B) 100 Ω

(C) 50Ω

(D) 25 Ω

EC



Common Data Questions

Common Data for Questions 51 and 52:

Consider a silicon p-n junction at room temperature having the following parameters:

Doping on the n-side = 1×10^{17} cm⁻³

Depletion width on the n-side = $0.1 \mu m$

Depletion width on the p-side = $1.0 \mu m$

Intrinsic carrier concentration = $1.4 \times 10^{10} \text{ cm}^{-3}$

Thermal voltage = 26 mV

Permittivity of free space = $8.85 \times 10^{-14} \,\mathrm{F} \cdot \mathrm{cm}^{-1}$

Dielectric constant of silicon = 12

Q.51 The built-in potential of the junction

(A) is 0.70 V

(B) is 0.76 V

(C) is 0.82 V

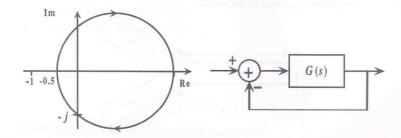
(D) cannot be estimated from the data given

Q.52 The peak electric field in the device is

(A) 0.15 $\,$ MV \cdot cm $^{-1}$, directed from p-region to n-region (B) 0.15 $\,$ MV \cdot cm $^{-1}$, directed from n-region to p-region (C) 1.80 $\,$ MV \cdot cm $^{-1}$, directed from p-region to n-region (D) 1.80 $\,$ MV \cdot cm $^{-1}$, directed from n-region to p-region

Common Data for Questions 53 and 54:

The Nyquist plot of a stable transfer function G(s) is shown in the figure. We are interested in the stability of the closed loop system in the feedback configuration shown.



Q.53 Which of the following statements is true?

- (A) G(s) is an all-pass filter
- (B) G(s) has a zero in the right-half plane
- (C) G(s) is the impedance of a passive network
- (D) G(s) is marginally stable

EC





[©] All rights reserved by Gateforum Educational Services Pvt. Ltd. No part of this booklet may be reproduced or utilized in any form without the written permission. Discuss this question paper at www.gatementor.com.



Q.54 The gain and phase margins of G(s) for closed loop stability are

- (A) 6 dB and 180°
- (B) 3 dB and 180°
- (C) 6 dB and 90°
- (D) 3 dB and 90°

Common Data for Questions 55 and 56:

The amplitude of a random signal is uniformly distributed between -5 V and 5 V.

- Q.55 If the signal to quantization noise ratio required in uniformly quantizing the signal is 43.5 dB, the step size of the quantization is approximately
 - (A) 0.0333 V
- (B) 0.05 V
- (C) 0.0667 V
- (D) 0.10 V
- Q.56 If the positive values of the signal are uniformly quantized with a step size of 0.05 V, and the negative values are uniformly quantized with a step size of 0.1 V, the resulting signal to quantization noise ratio is approximately
 - (A) 46 dB
- (B) 43.8 dB
- (C) 42 dB
- (D) 40 dB

Linked Answer Questions

Statement for Linked Answer Questions 57 and 58:

Consider the CMOS circuit shown, where the gate voltage V_G of the n-MOSFET is increased from zero, while the gate voltage of the p-MOSFET is kept constant at 3 V. Assume that, for both transistors, the magnitude of the threshold voltage is 1 V and the product of the transconductance parameter and the (W/L) ratio, i.e. the quantity $\mu C_{ox}(W/L)$, is 1 mA·V².



- Q.57 For small increase in V_G beyond 1 V, which of the following gives the correct description of the region of operation of each MOSFET ?
 - (A) Both the MOSFETs are in saturation region
 - (B) Both the MOSFETs are in triode region
 - (C) n-MOSFET is in triode and p-MOSFET is in saturation region
 - (D) n-MOSFET is in saturation and p-MOSFET is in triode region

EC





[©] All rights reserved by Gateforum Educational Services Pvt. Ltd. No part of this booklet may be reproduced or utilized in any form without the written permission. Discuss this question paper at www.gatementor.com.



Estimate the output voltage V_0 for $V_G = 1.5$ V. [Hint: Use the appropriate current-voltage equation for Q.58 each MOSFET, based on the answer to Q.57.]

(A)
$$4 - \frac{1}{\sqrt{2}}$$
 V

(B)
$$4 + \frac{1}{\sqrt{2}}$$

(C)
$$4 - \frac{\sqrt{3}}{2}$$

(A)
$$4 - \frac{1}{\sqrt{2}} V$$
 (B) $4 + \frac{1}{\sqrt{2}} V$ (C) $4 - \frac{\sqrt{3}}{2} V$ (D) $4 + \frac{\sqrt{3}}{2} V$

Statement for Linked Answer Questions 59 and 60:

Two products are sold from a vending machine, which has two push buttons P_1 and P_2 . When a button is pressed, the price of the corresponding product is displayed in a 7-segment display.

> ' If no buttons are pressed, '0' is displayed, signifying 'Rs. 0'. If only P_1 is pressed, '2' is displayed, signifying 'Rs. 2'.

If only P_2 is pressed, '5' is displayed, signifying 'Rs. 5'.

If both P_1 and P_2 are pressed, 'E' is displayed, signifying 'Error'.

The names of the segments in the 7-segment display, and the glow of the display for '0', '2', '5' and 'E', are shown below.











Consider

(i) push button pressed/not pressed is equivalent to logic 1/0 respectively,

(ii) a segment glowing / not glowing in the display is equivalent to logic 1/0 respectively.

Q.59 If segments a to g are considered as functions of P_1 and P_2 , then which of the following is correct?

(A)
$$g = \overline{P}_1 + P_2$$
, $d = c + e$

(B)
$$g = P_1 + P_2$$
, $d = c + e$

(C)
$$g = \overline{P_1} + P_2$$
, $e = b + c$

(D)
$$g = P_1 + P_2$$
, $e = b + c$

What are the minimum numbers of NOT gates and 2-input OR gates required to design the logic of the driver for this 7-segment display?

(A) 3 NOT and 4 OR

(B) 2 NOT and 4 OR

(C) 1 NOT and 3 OR

(D) 2 NOT and 3 OR

END OF THE QUESTION PAPER

EC